

The Evolution of Midstream Energy Infrastructure: Poised for the Transition

EPISODE 6

Exports 101

MAY 2023



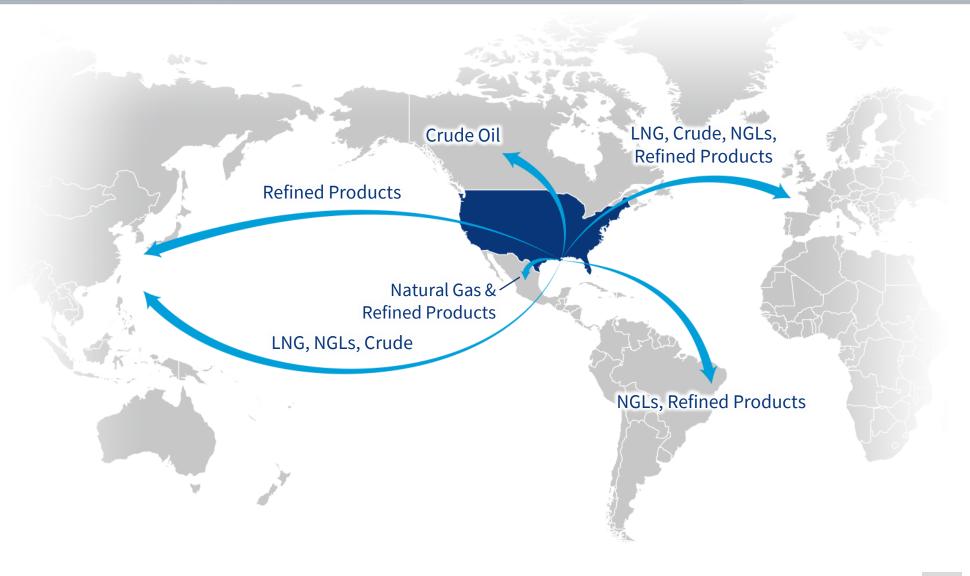
CONFIDENTIAL chickasawcap.com | 800.743.5410

U.S. Hydrocarbon Exports



The U.S. has the ability to export all raw and finished hydrocarbons produced domestically to serve global demand.

This could continue to provide growth opportunities for Midstream companies which own the critical infrastructure needed to move molecules.



Source: EIA, CCM

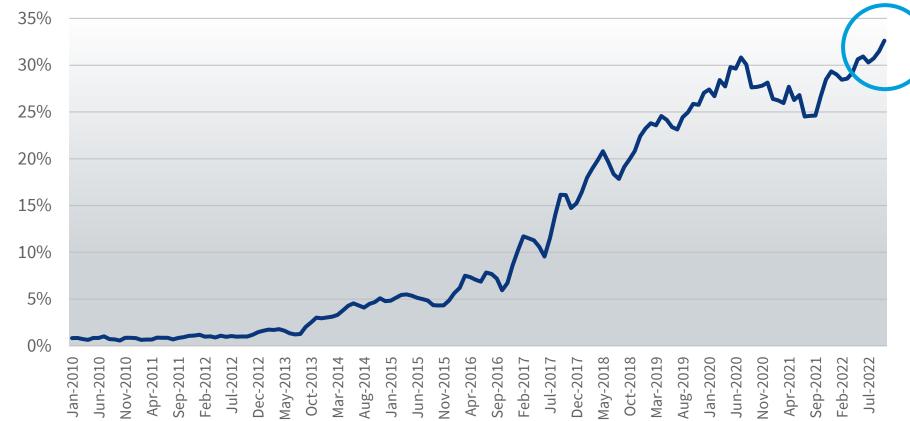
Crude Oil Exports



The U.S. ban on crude oil exports was lifted in late 2015.

Since then, the U.S. is now exporting nearly 1/3 of all barrels produced domestically.





Refined Products Exports



The U.S. has been a consistent exporter of gasoline, diesel, and jet fuel products, currently ranging between 20-25% of total U.S. refinery production depending on seasonality.





NGL Exports



The U.S. is the low cost supplier of ethane, propane and butane to global energy consumers, currently exporting 42% of domestic production.

As U.S. NGL production continues to rise, we believe exports could follow suit.

NGL Exports % of U.S. NGL Production (rolling 3 mo)



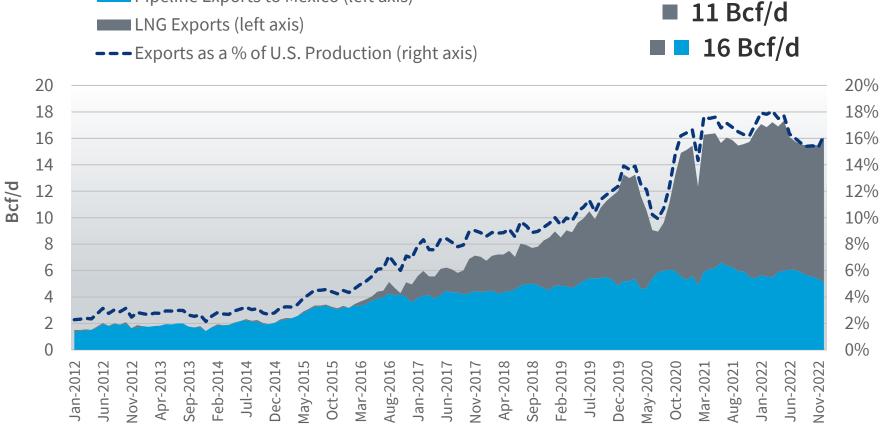
Natural Gas Exports



Due to shale gas, the U.S. has abundant natural gas resources.
This allows the U.S. to serve increasing gas demand from Mexico by pipeline, and increasingly the global gas market through LNG.

Total gas exports were 16% of U.S. production at the end of 2022.

U.S. Natural Gas Exports (Bcf/d) Pipeline Exports to Mexico (left axis)

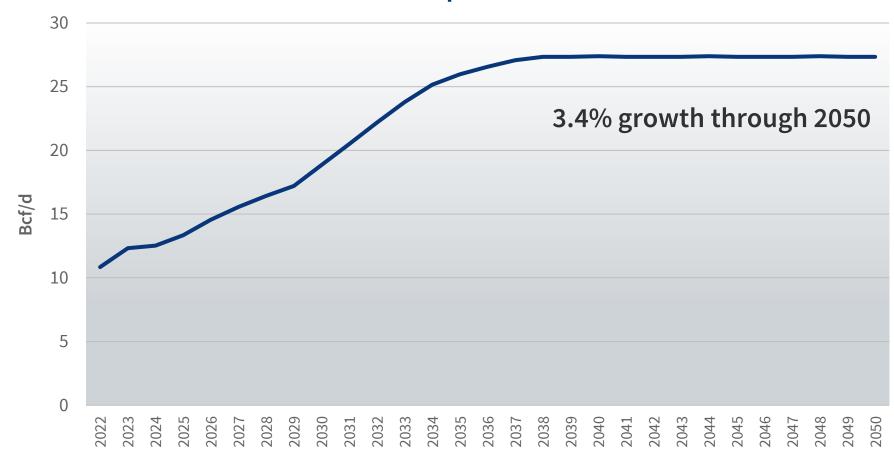


LNG Growth



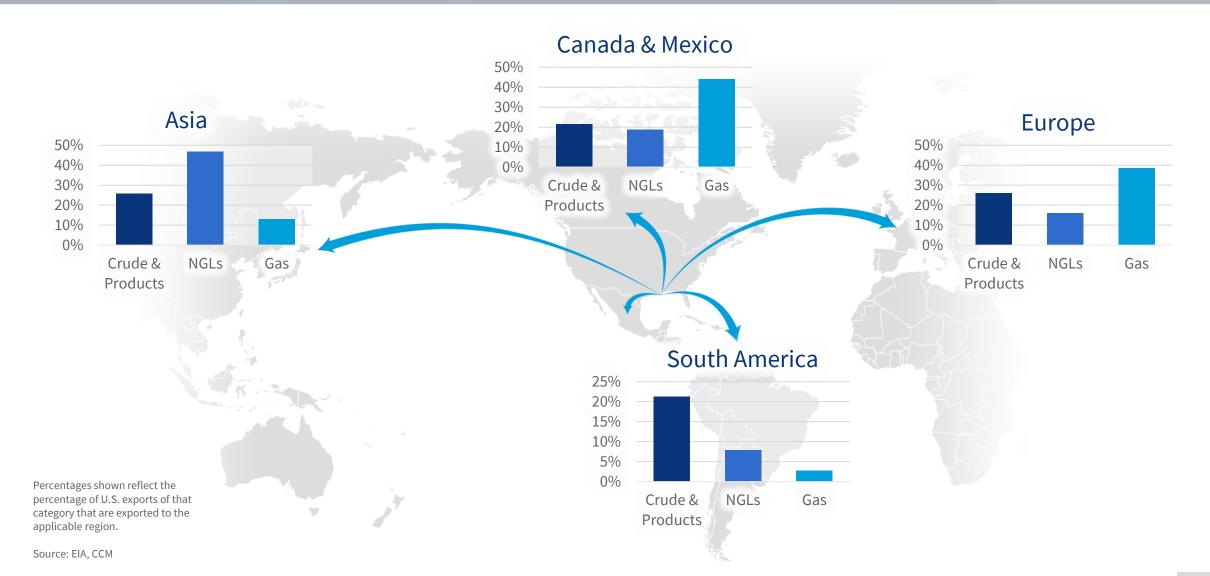
The EIA estimates U.S. LNG exports could increase ~150% to 27 Bcf/d by 2037.

U.S. LNG Export Forecast



U.S. Export by Geography







The Evolution of Midstream Energy Infrastructure: Poised for the Transition

EPISODE 6

Exports 101

MAY 2023



CONFIDENTIAL chickasawcap.com | 800.743.5410



Disclosures

This video presentation was recorded in May 2023 and may not be copied, distributed, published or reproduced in any form in whole or in part. This video presentation was prepared for discussion and illustrative purposes only and should not be construed as investment advice or an offer, solicitation or recommendation to buy or sell any security, product or service. Current and future holdings are subject to numerous risks, and past performance does not guarantee future results. Investments in securities will not always be profitable and investors may lose money, including principal. Chickasaw Capital Management gives no guarantees with respect to the success of its investment management services and has not authorized any person to represent or guarantee any particular investment results.

Securities identified do not represent all of the securities purchased, sold or recommended to advisory clients.

Any views or opinions expressed by the speakers are subject to change any time without notice based upon market or other conditions. Chickasaw Capital Management disclaims any responsibility to update such views. These views should not be relied on as investment advice and, because investment decisions are based on numerous factors, may not be relied on as an indication of trading intent on behalf of any Chickasaw Capital Management product. Chickasaw Capital Management cannot be held responsible for any direct or indirect loss incurred by applying any of the information presented.

Chickasaw Capital Management does not provide legal, tax or accounting advice. Any statement contained in this communication concerning U.S. tax matters is not intended to be used, and cannot be used, for the purpose of avoiding penalties imposed on the relevant taxpayer. Clients of Chickasaw Capital Management should obtain their own independent tax advice based on their particular circumstances.

Further information can be found at www.chickasawcap.com. Copyright by Chickasaw Capital Management 2023. All rights reserved.



Additional Information

Chickasaw Capital Management, LLC gives no guarantees with respect to the success of its investment management services and has not authorized any person to represent or guarantee any particular investment results. Any historical data provided herein are solely for the purpose of illustrating past performance and not as a representation or prediction that such performance could or will be achieved in the future. Securities are subject to numerous risks, including market, currency, economic, political and business risks. Investments in securities will not always be profitable, and investors may lose money, including principal. Past performance is no guarantee of future results.

Chickasaw Capital Management, LLC does not provide legal, tax or accounting advice. Any statement contained in this communication concerning U.S. tax matters is not intended or written to be used, and cannot be used, for the purpose of avoiding penalties imposed on the relevant taxpayer. Clients of Chickasaw Capital Management, LLC should obtain their own independent tax advice based on their particular circumstances. Opinions expressed are current opinions as of the date appearing in this material only. No part of this material may be copied, photocopied or duplicated in any form, by any means, or redistributed without the prior written consent of Chickasaw Capital Management, LLC.

Certain information herein may be obtained from sources which we consider reliable, but we have not independently verified such information. We do not represent that such information is accurate or complete, and it should not be relied upon as such.

Bcf/d is billion cubic feet per day.

EIA is the U.S. Energy Information Administration.

LNG is liquefied natural gas.

NGLs are natural gas liquids, consisting of ethane, propane, butane, isobutane, and pentane.

This material is provided for informational and educational purposes only and should not be construed as investment advice or an offer or solicitation to buy or sell any security, product or service.

PAST PERFORMANCE DOES NOT GUARANTEE FUTURE RESULTS